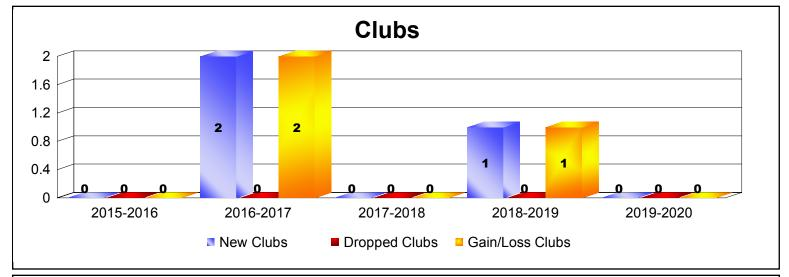
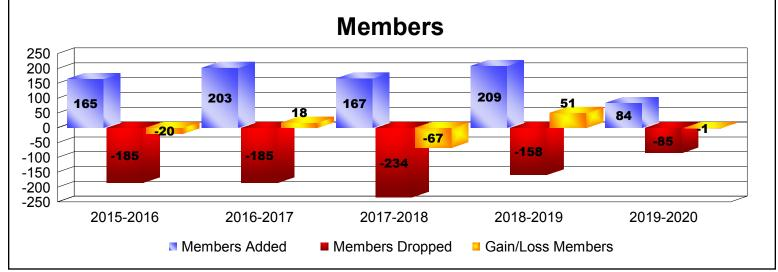
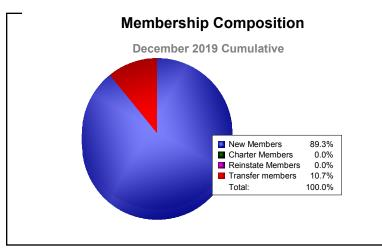
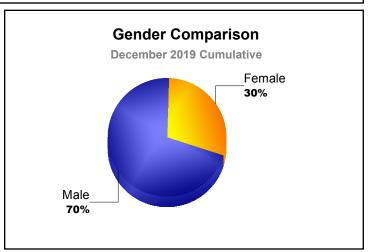
District 201C2 As of December 2019 Cumulative

| Year | New Clubs | Dropped Clubs | Gain/ Loss Clubs | New Members | Charter Members | Reinstate Members | Transfer Members | Total Member Added | Total Members Dropped | Gain/ Loss Members |
|-----------|--------------|------------------|------------------------|----------------|--------------------|----------------------|---------------------|--------------------------|-----------------------------|--------------------------|
| 2015-2016 | 0 | 0 | 0 | 148 | 1 | 3 | 13 | 165 | -185 | -20 |
| 2016-2017 | 2 | 0 | 2 | 120 | 65 | 3 | 15 | 203 | -185 | 18 |
| 2017-2018 | 0 | 0 | 0 | 152 | 1 | 7 | 7 | 167 | -234 | -67 |
| 2018-2019 | 1 | 0 | 1 | 157 | 28 | 5 | 19 | 209 | -158 | 51 |
| 2019-2020 | 0 | 0 | 0 | 75 | 0 | 0 | 9 | 84 | -85 | -1 |
| Average | 1 | 0 | 1 | 130 | 19 | 4 | 13 | 166 | -169 | -4 |









MBR0065 Page 1 of 1 1/6/2020 4:32:52AM